Calculating Grower Assessment in the 2024 Grape Crush Inquiry Workbook

The Grape Crush Inquiry workbook is different this year.

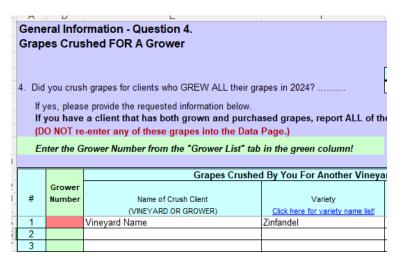
CDFA is collecting the name, address and Pierce's Disease assessment of the growers whose grapes you crush and growers from whom you have purchased grapes. This is required for the 2025 Pierce's Disease Referendum in accordance with Section 6047.21 of the Food and Agriculture Code.

To collect grower information in the workbook there is a new page tab titled "Grower List." There are also two more changes to the usual workbook: an extra grower number column in both the Data Page and Question 4.

Step 1:

Fill out the workbook as you have in the past, skipping over the grower number column in the Data Page and in Question 4. On the Data Page, **do not** combine two different growers into one line even if the district, variety, and price are the same.

Example: Leave the Grower Number column in Question 4 empty until Step 3.



Example: Leave the Grower Number column in the Data Page empty until Step 3.

from the "G
and grown
and grown
5.0
5.0
Tons
Purchased
0 5.0
1

Calculating Grower Assessment in the 2024 Grape Crush Inquiry Workbook

Step 2: After completing the Data Page and Questions 1-4, enter the grape grower information into the Grower List. Example: Grower List with grower information entered.

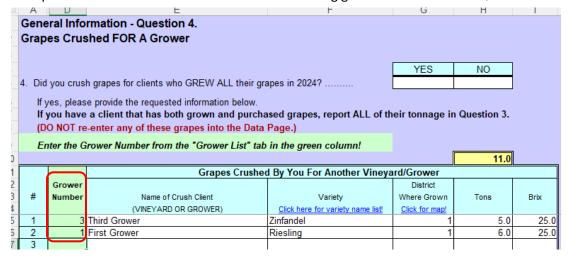
В	C	D	E	F	G	H	1	J	K	
Pierce	e's Disease Assessment	Paid by You for t	he 2024 Crop Ye	ear	This additional information	n is required e	very 5 y	ears an	id was last collec	
	Automatic Calculations:	Purchased Grapes	\$8.75	Grapes your t	irm purchased from growers.					
		Grange NOT	\$8.96 Grapes grown by your firm and then crushed by your firm.							

		Fulcilaseu	\$32.72							
		Total	\$50.43	Total Pierce's	Disease assessment paid b	y your firm for gro	wers.			
Notes:	Grapes NOT Purchased \$32.72 Grapes grown by your firm and then crushed by your firm. Total \$50.43 Total Pierce's Disease assessment paid by your firm for growers. 1. The list below is for recording grower contact information. 2. If you grew grapes, please put your contact information in the first row of the table below. 3. You must list all growers that you purchased grapes from (Data Page) or growers you custom crushed for (Question 4). 4. After all growers are reported below, use the Grower Numbers in Column B to complete Column B of the Data Page and Column D of Question 4. 5. This workbook will automatically calculate the assessment once you enter the Grower Number in the green column of Question 4 and the Data Page.									
	2. If you grew grapes, pleas	e put your contact in	formation in the fire	st row of the	table below.					
	3. You must list all growers	that you purchased	grapes from (Data I	Page) or gro	wers you custom crushed	for (Question 4	4).			
	-				•		•	ımn D o	f Ouestion 4	
	5. This workbook will autom	alically calculate the	assessment once	you enter the	Grower Number in the g	reen column of	Questi	on 4 and	i ille Dala Page.	
Grower Number	Grower's Operation Name	Grower's First and Middle Names	Grower's LAST Name	Operation Federal EIN (optional)	Street Address	City	State ZIP Code		Phone Number	
	YOUR FIRM'S NAME IS MISSING.	Megan	Vintner		123 Estate Ave	Hometown	CA	99999	123-456-7890	
1.	First Grower	John	Grower		123 State Street	Hometown	CA	99999	123-456-7890	
2.	Second Grower	Jane	Grower		PO BOX 123	Hometown	CA	99999	123-456-7890	
3.	Third Grower	Joe	Grower		123 Vineyard Blvd	Hometown	CA	99999	123-456-7890	
			r							

Step 3:

Return to the Data Page and Question 4 and enter the Grower Numbers from column B of the Grower List (see red circled column) for each transaction with that grower. **Reminder**, **do not** combine two different growers into one line on the Data Page, even if the district, variety, and price are the same.

Example: Grower Numbers from the Grower List linking grower transactions in Question 4 to the Grower List.



Calculating Grower Assessment in the 2024 Grape Crush Inquiry Workbook

Example: Grower Numbers from the Grower List linking grower transactions in the Data Page to the Grower List.

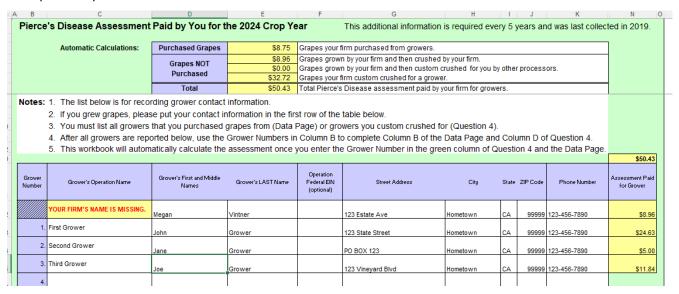
_		U	11		U	IX	L	IVI	IV	V				
	Data Page					Enter the Grower Number from the "Grower List" tab in the green column!								
				Do not combine purchased and grown grapes on the same row.										
					21.0		7.0	7.0						
Winery Notes		GRAPE INFORMATION			SECTIO	ΝI								
	Grower	_		Grapes Crushed										
Add notes here	Number	Do n	ot combine purchased and grown g	rapes	pes By You									
for your own	own on the same row.													
reference				District				Non-Related		Base Price	Accepta			
			Variety	Where	Tons		Tons	Purchased		Per Ton	Brix Lim			
		#		Grown	Crushed	Brix	Purchased	Tons	Brix	(Include local				
•			Click here for variety name list	Click for map!				Click for info!		hauling)	Min			
Subtotal Quesion 1C		1	RepurchasesQuestion 1C.		0.0									
Subtotal Question 3		2	Crushed for ProcessorsQuestion 3.		0.0									
Subtotal Question 4		3	Crushed for GrowersQuestion 4.		11.0									
		4	Albarino	1	1.0	25.0								
		5	Barbera	1	2.0	25.0								
	1	6	Chardonnay	1	3.0	25.0	3.0	3.0	25.0	\$1,000.00				
	2	7	Merlot	1	4.0	25.0	4.0	4.0	25.0	\$1,000.00				
		8												

Make sure you have entered prices in both the Base Price Per Ton and the Price Per Ton including Premiums & Penalties columns. If you do not, your assessment will not calculate correctly.

Step 4:

After you have entered the grower numbers correctly in Question 4 and the Data Page, confirm that assessment calculations are showing on the Grower List.

Example: Completed Grower List with all assessments calculated.



Call or email us if you have questions.

Grape Crush Team: (916) 738-6569, grapecrush@cdfa.ca.gov