
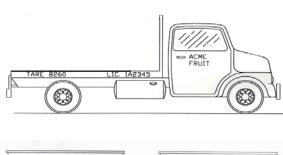
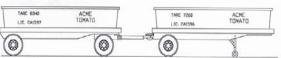
Use on Weighmaster Certificates

The following information must appear on weighmaster certificates when a predetermined individual tare is used:

- The fact that a predetermined individual tare weight is being used
- May be designated with the letters "P.T."
- The predetermined individual tare weight
- Company name or code
- Vehicle License number
- Serial number of each vehicle, container and/or pallet









California Department of Food and Agriculture

Division of Measurement Standards 6790 Florin Perkins Road, Suite 100 Sacramento, CA 95828-1812 Phone: 916-229-3000 Fax: 916-229-3026

www.cdfa.ca.gov/dms

Est. 6/15 - DMS Training Coordinator

California Department of Food & Agriculture Division of Measurement Standards

Understanding
How to Establish
Predetermined
Individual Tare
Weights



What is a Predetermined Individual Tare?

A predetermined individual tare (P.T.) is the weight of a vehicle, container or pallet determined by a weighmaster with a "Tare Only" weighmaster certificate prior to the delivery of product.

Authority / Reference

Business and Professions Code, Division 5, sections 12027, 12722, 12723, and 12735; California Code of Regulations Title 4, Division 9, sections 4402, 4420 – 4423, and 4450

Establishing a Predetermined Individual Tare

The following items are necessary to establish a predetermined individual tare weight:

- Licensed weighmaster
- County sealed scale (verify zero-load balance)
- An unladen vehicle, container or pallet
- A blank weighmaster certificate

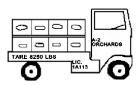
The weighmaster shall weigh the vehicle, container or pallet and issue a "Tare Only" certificate.

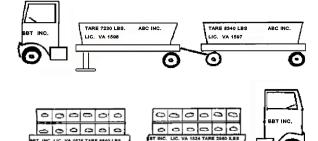
			WEIGHMASTER CERT			
this certificate, who	is a recognized	authority of acco	modity was weighed, n uracy, as prescribed by C ed by the Division of Me Agriculture.	easured, or counter hapter 7 (commend	ng with Section 1270	00) of Division 5 of the
						No. 1234
Weighed for:						
Jeffer	rson Con	puter Re	pair			
Delivered to:						
E-Wa	ste Recy	cling Solu	itions			
Driver:	,	<u> </u>				
Frank	din Jame	s				
WEIGHT IN LBS.		WEIGHMASTER - E-Waste Recycling Solutions				
1,497	GROSS	or Jose Lopez		Deputy - Date	5/11/2015	
P.T. 39	TARE	By			Deputy - Date	5/11/2015
1,458	NET	Weighed at	1429 Harbor Bhvd Anaheim, CA 92801		TRUCK	ICLE LIC. W
IEMAJIKS:	NET	UNITS	COMMODITY	MARK		
		27	CRT		TRALER	
ERS - 17: 39 lb.					TRAILER	

Vehicle Markings

Each vehicle for which a predetermined individual tare weight has been established must be clearly marked, on both sides, with the following:

- Company name or code
- License plate number
- Predetermined tare weight (at least 3" letters/#'s)





The tare weight must be permanently marked either on the vehicle or on a placard secured to the vehicle.

Container / Pallet Markings

Each container or pallet for which a predetermined individual tare weight has been established must be clearly marked, on both sides, with the following:

- Company name or code
- Container or pallet serial number
- Predetermined tare weight (at least 3" letters/#'s)

Conditions of Use

The following conditions apply to the use of predetermined individual tare weights:

- A predetermined individual tare cannot be used if a
 party having a legal or financial interest in the
 transaction notifies the weighmaster prior to the
 issuance of the certificate that a predetermined
 individual tare shall not be used.
- A weighmaster shall not use a predetermined individual tare weight which is not based on weighmaster records in his/her possession unless furnished with a copy of the "tare only" certificate which established the predetermined individual tare weight.
- A weighmaster shall not use a predetermined individual tare weight if for any reason it appears that the tare weight may be beyond the tolerance levels.

Tolerance

Predetermined individual tare weights shall be maintained as close as practicable to the established tare weight. When verified by enforcement officials, the average weight of a group of containers cannot exceed the tolerance level of 2% of the *established* tare weight. The tolerance for a predetermined tare weight of 1,000 pounds is shown below.

Example:

